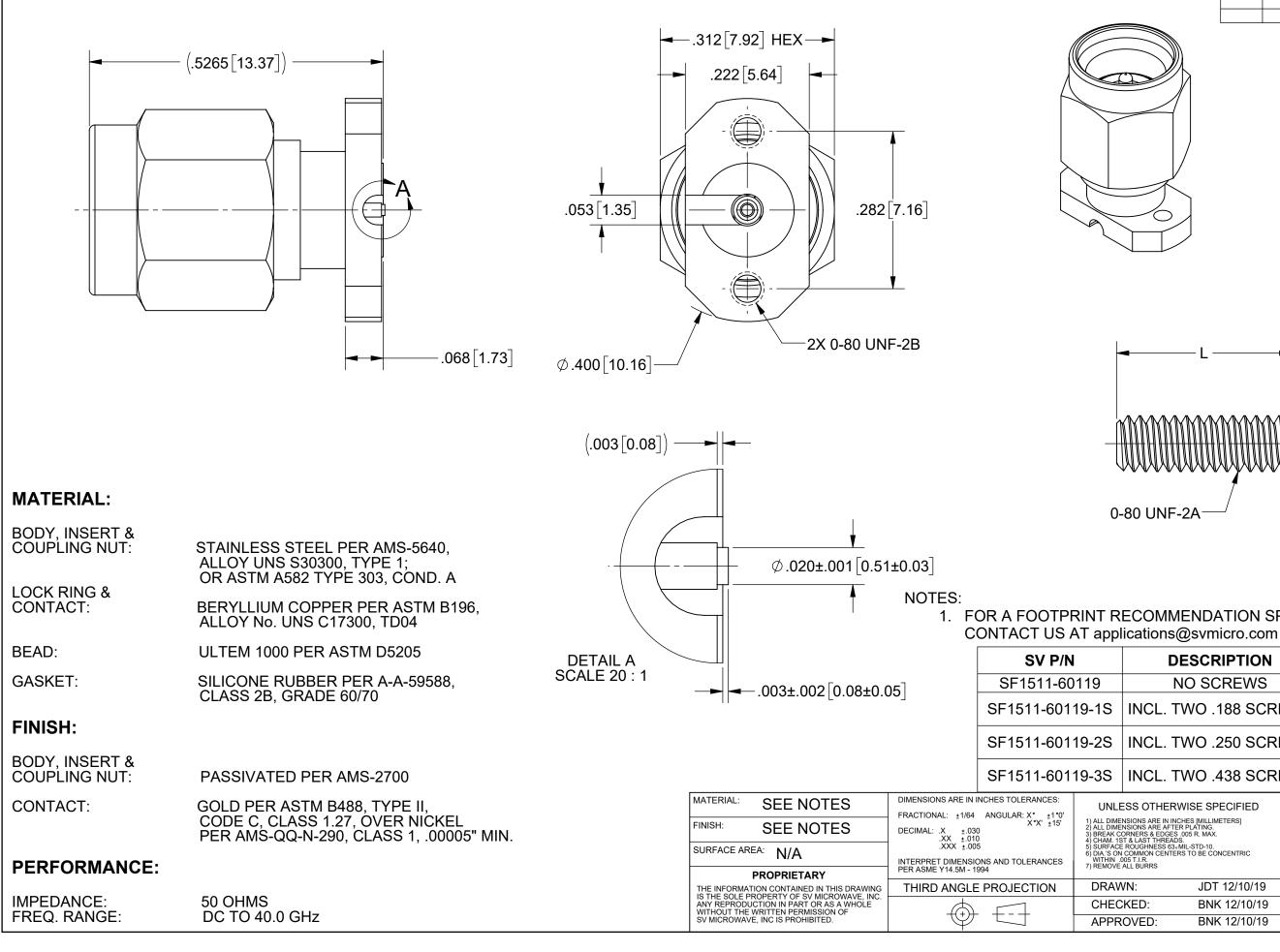
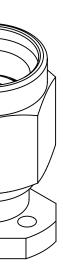
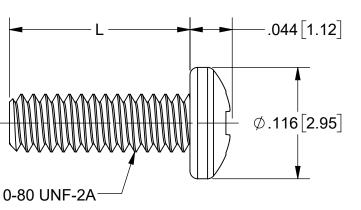
## **PRODUCT DATA DRAWING**



	REVISION HISTORY					
REV	DESCRIPTION	DATE	APPROVED			
-	NRN 44455	12/19	BNK			





## 1. FOR A FOOTPRINT RECOMMENDATION SPECIFIC TO YOUR PCB, PLEASE

DESCRIPTION		РСВ	THICKNE	SS	L
NO SCREWS	.00	05 TO .373		N/A	
INCL. TWO .188 SCRI	.0:	32 TO .123		.188	
INCL. TWO .250 SCRI	EWS	.09	94 TO .185		.250
INCL. TWO .438 SCRI	EWS	.28	32 TO .373		.438
ESS OTHERWISE SPECIFIED ENSIONS ARE IN INCHES [MILLIMETERS] ENSIONS ARE AFTER PLATING. CORNERS & EDGES. 105 F. MAX.	Amphenol WWW.svmicrowave.com				
IST & LAST THREADS. DE ROUGHNESS 63≉MIL-STD-10. N COMMON CENTERS TO BE CONCENTRIC .005 T.I.R. È ALL BURRS	2.92mm MALE 2 HOLE FLANGE COMPRESSION MOUNT				
WN: JDT 12/10/19	SIZE D				
CKED: BNK 12/10/19	B	NO. NO.	SF15	11-60	)119-XS
ROVED: BNK 12/10/19	SCA	LE: 6:1			SHEET 1 OF 1