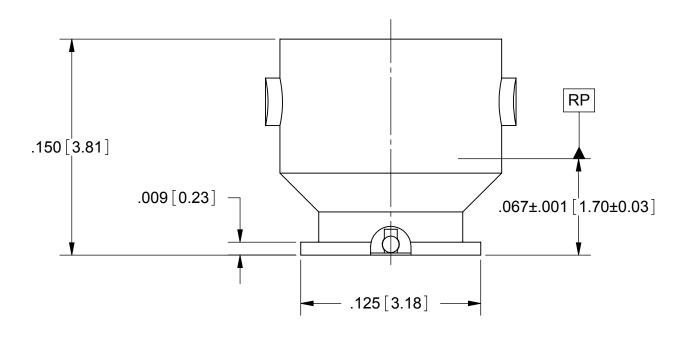
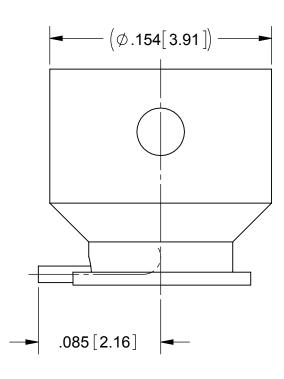
ROHS COMPLIANT

PRODUCT DATA DRAWING

	REVISION HISTORY				
	REV	DESCRIPTION	DATE	APPROVED	
	-	NRN 38301	08/13	STW	
1					



THE INFORMATION CONTAINED IN THIS DRAWING IS THE SOLE PROPERTY OF SV MICROWAVE, INC. ANY REPRODUCTION IN PART OR AS A WHOLE WITHOUT THE WRITTEN PERMISSION OF SV MICROWAVE, INC IS PROHIBITED.



NOTES:

1. FOR A FOOTPRINT RECOMMENDATION SPECIFIC TO YOU PCB, PLEASE CONTACT US AT applications@svmicro.com

MATERIAL:

STAINLESS STEEL PER AMS-5640, ALLOY UNS S30300, TYPE 1 BODY:

CONTACT: BRASS PER ASTM B16, ALLOY UNS No. C36000

TORLON 4203 INSULATOR:

FINISH:

BODY & CONTACT: GOLD PER ASTM B488, TYPE II,

CODE C, CLASS 1.27; OVER NICKEL PER AMS-QQ-N-290, CLASS 1, .00005" MIN.

PERFORMANCE:

IMPEDANCE: 50 OHMS

FREQ. RANGE: DC TO 20.0 GHz

1.20:1 DC TO 20.0 GHz VSWR:

DWV: **325 VRMS** -55°C TO +125°C

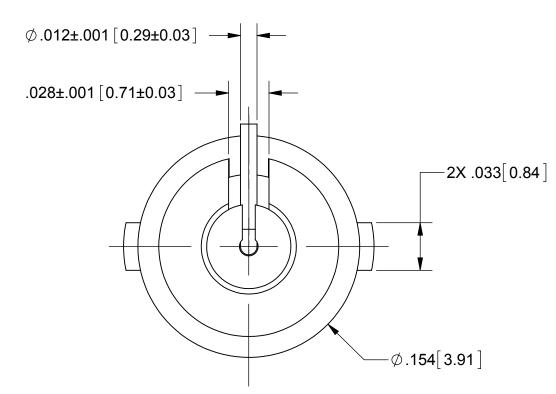
OPERATING TEMP.:

ENGAGEMENT/

DISENGAGEMENT:

SMOOTH BORE:

2.5 LBS MAX. ENGAGEMENT 1.5 LBS MIN. DISENGAGEMENT



MATERIAL:	SEE NOTES	DIMENSIONS ARE IN INCHES TOLERANCES: FRACTIONAL: ±1/64 ANGULAR: X° ±1°0′	UNLESS OTHERWISE SPECIFIED	
FINISH:	SEE NOTES	DECIMAL: .X ±.030 .XX +.010	1) ALL DIMENSIONS ARE IN INCHES [MILLIMETERS] 2) ALL DIMENSIONS ARE AFTER PLATING. 3) BREAK CORNERS & EDGES .005 R. MAX. 4) CHAM. 1ST & LAST THREADS.	
SURFACE AREA: N/A		.XXX ±.005 INTERPRET DIMENSIONS AND TOLERANCES	5) SURFACE ROUGHNESS 63. MIL-STD-10. 6) DIA.'S ON COMMON CENTERS TO BE CONCENTRIC WITHIN .005 T.I.R. 7) REMOVE ALL BURRS	
PROPRIETARY		PER ASME Y14.5M - 1994	1) NEWOVE ALL BONNO	

THIRD ANGLE PROJECTION	DRAWN:	NHR 09/20/
	CHECKED:	STW 08/20/1
	APPROVED:	STW 08/20/1

SV Microwave, Inc.

2400 Centrepark West Drive, Suite 100 West Palm Beach, FL 33409

MOUNT WITH R/A CONTACT

SMPM QB MALE SURFACE PCB

/12 SIZE CAGE CODE DWG. NO. B 95077 3211-60112 /13 /13 SCALE: 4:1 SHEET 1 OF 1