
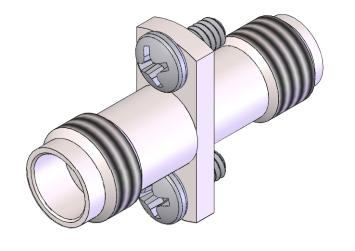
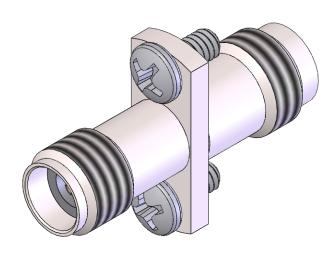
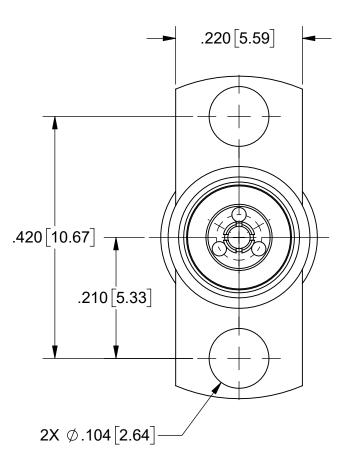
PRODUCT DATA DRAWING

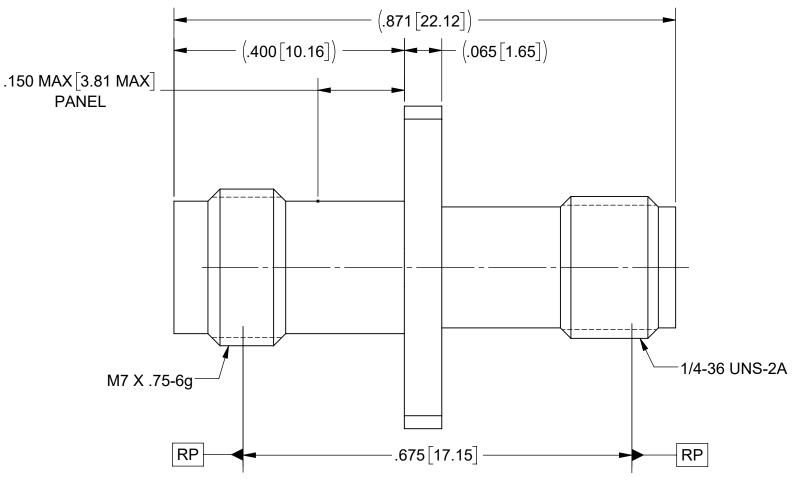
PANEL











MATERIAL:

STAINLESS STEEL PER AMS-5640, ALLOY UNS S30300, TYPE 1; **BODY & INSERTS:**

OR ASTM A582 TYPE 303, COND. A

CONTACT: BERYLLIUM COPPER PER ASTM B196, ALLOY No. UNS C17300, TD04

BEAD: **ULTEM 1000**

SCREWS: MCMASTER 91400A052

FINISH:

BODY & INSERT: PASSIVATED PER AMS-2700

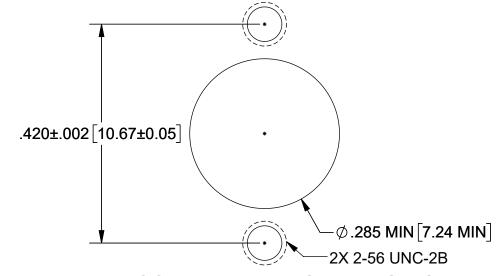
CONTACT: GOLD PER ASTM B488, TYPE II,

CODE C, CLASS 1.27, OVER NICKEL PER AMS-QQ-N-290, CLASS 1, .00005" MIN.

PERFORMANCE:

IMPEDANCE: 50 OHMS

FREQ. RANGE: DC TO 40.0 GHz.



RECOMMENDED MOUNTING HOLE

MATERIAL:	SEE NOTES	DIMENSIONS ARE IN INCHES TOLERANCES: FRACTIONAL: ±1/64 ANGULAR: X° ±1°0′	UNLESS OTHERWISE SPECIFIED 1) ALL DIMENSIONS ARE IN INCHES (MILLIMETERS) 2) ALL DIMENSIONS ARE AFTER PLATING. 3) BREAK CORNERS & EDGES .005 R. MAX. 4) CHAM. 1578 & LAST THREADS.	
FINISH:	SEE NOTES	X°X' ±15' DECIMAL: .X ±.030 .XX ±.010		
SURFACE AREA: N/A		.XXX ±.005 INTERPRET DIMENSIONS AND TOLERANCES	5) SURFACE ROUGHNESS 63-MIL-STD-10. 6) DIA 'S ON COMMON CENTERS TO BE CONCENTRIC WITHIN .005 T.I.R. 7) REMOVE ALL BURRS	
PROPRIETARY THE INFORMATION CONTAINED IN THIS DRAWING IS THE SOLE PROPERTY OF SV MICROWAVE. INC.		PER ASME Y14.5M - 1994	T) NEMOVE ALL BONNS	
		THIRD ANGLE PROJECTION	DRAWN:	JLP 04/22/21
ANY REPRODU	JCTION IN PART OR AS A WHOLE WRITTEN PERMISSION OF		CHECKED:	SEE PDM
SV MICROWAVE, INC IS PROHIBITED.			APPROVED:	SEE PDM



TITLE: 2.4mm FEMALE TO 2.92mm FEMALE 2 HOLE FLANGE **ADAPTER**

SIZE DWG. NO. 1116-6092 В SCALE: 6:1

SEE PDM CHECKED: APPROVED: SEE PDM