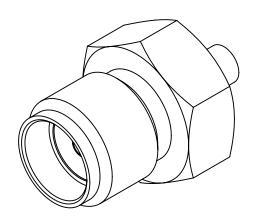
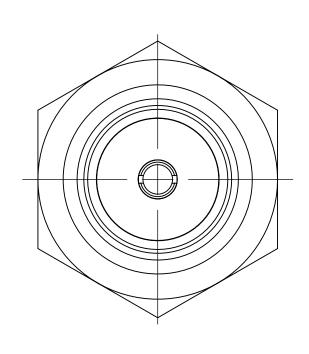
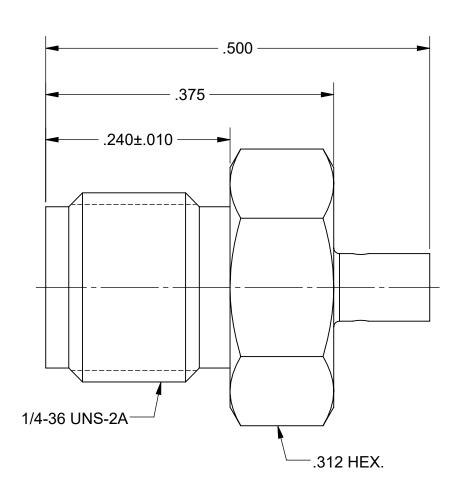
PRODUCT DATA DRAWING

REVISION HISTORY			
REV	DESCRIPTION	DATE	APPROVED
С	DCN 50753	05/21	BNK







MATERIAL:

BODY: STAINLESS STEEL

CONTACT: BERYLLIUM COPPER

INSULATOR: PTFE

FINISH:

BODY & CONTACT: GOLD OVER NICKEL

PERFORMANCE:

IMPEDANCE: FREQ. RANGE: 50 OHMS

DC TO 18.0 GHz.

DD	OPRIETARY
SURFACE AREA:	N/A
FINISH:	SEE NOTES
MATERIAL:	SEE NOTES

PROPRIETARY	
THE INFORMATION CONTAINED IN THIS DRAWIN IS THE SOLE PROPERTY OF SV MICROWAVE, INC ANY REPRODUCTION IN PART OR AS A WHOLE WITHOUT THE WRITTEN PERMISSION OF SV MICROWAVE, INC IS PROHIBITED.	

Г	DIMENSIONS A	RE IN IN	CHES TOLERAN	CES:
	FRACTIONAL:	±1/64	ANGULAR: X°	±1°
	DECIMAL: .X	±.030	^ ^	±Ια

.XX ±.015 .XXX ±.005

INTERPRET DIMENSIONS AND TOLERANCES PER ASME Y14.5M - 1994

THIRD ANGLE PROJECTION	DRAWN:
	CHECKED:
	APPROVED:

UNLESS OTHERWISE SPECIFIED 1) ALL DIMENSIONS ARE IN INCHES [MILLIMETERS] 2) ALL DIMENSIONS ARE AFTER PLATING. 3) BREAK CORNERS & EDGES .005 R. MAX. 4) CHAM. 1ST & LAST THREADS. 5) SURFACE ROUGHNESS 63-MIL-STD-10. 6) DIA.'S ON COMMON CENTERS TO BE CONCENTRIC WITHIN .005 T.I.R. 7) REMOVE ALL BURRS	Amphenol Www.symicrowave.com		
	TITLE:	SMA STRAIGHT JACK	

ALJ 7/23/98

STW 7/23/98

STW 7/23/98

TITLE: SMA STRAIGHT JACK FOR Ø.047 CALBE

SIZE B	ZE DWG. NO. 2926-601		3015
S	CALE: 4:1		SHEET 1 OF 1