
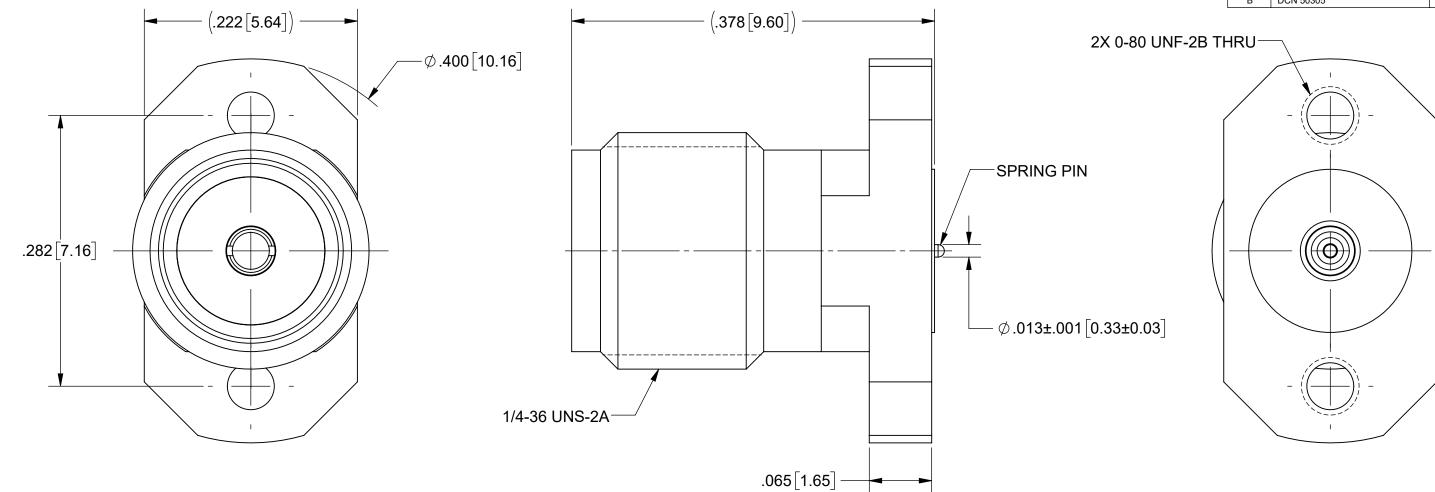


PRODUCT DATA DRAWING





MATERIAL:

STAINLESS STEEL PER AMS-5640, ALLOY UNS S30300, TYPE 1; OR ASTM A582 TYPE 303, COND. A BODY:

BERYLLIUM COPPER PER ASTM B196, ALLOY No. UNS C17300, TD04 CONTACTS:

PTFE PER ASTM D1710, TYPE I, GRADE 1, CLASS B **INSULATOR:**

FINISH:

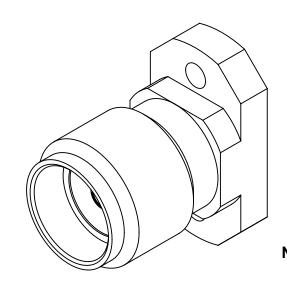
BODY: PASSIVATED PER AMS-2700

GOLD PER ASTM B488, TYPE II, CODE C, CLASS 1.27, OVER NICKEL PER AMS-QQ-N-290, CLASS 1, .00005" MIN. CONTACTS:

PERFORMANCE:

IMPEDANCE: 50 OHMS

FREQ. RANGE: DC TO 26.5 GHz



SV P/N	DESCRIPTION	PCB THICKNESS		
SF2921-61507	NO SCREWS	.005 TO .373		
SF2921-61507-1S	INCL. TWO .188 SCREWS	.053 TO .123		

NOTES:

FOR RECOMMENDED FOOTPRINT FOR YOUR PCB, CONTACT SV MICROWAVE SALES DEPARTMEMT (sales@svmicro.com, 561-840-1800).

MATERIAL:	SEE NOTES	DIMENSIONS ARE IN INCHES TOLERANCES: FRACTIONAL: ±1/64 ANGULAR: X° ±1°0′	UNLESS OTHERWISE SPECIFIED 1) ALL DIMENSIONS ARE IN INCHES [MILLIMETERS] 2) ALL DIMENSIONS ARE AFTER PLATING. 3) BREAK CORNERS & EDGES . 005 R. MAX. 4) CHAM. 1ST & LAST THREADS.		MICROWAVE www.svmicrowave.com			
FINISH:	SEE NOTES	DECIMAL: .X ±.030 .XX ±.010						
SURFACE AREA: N/A		.XXX ±.005 INTERPRET DIMENSIONS AND TOLERANCES	4) CHAM. 13 & LAST I MEAUS. 5) SURFACE ROUGHNESS 63. MIL-STD-10. 6) DIA.'S ON COMMON CENTERS TO BE CONCENTRIC WITHIN .005 T.I.R. 7) REMOVE ALL BURRS		SMA FEMALE 2 HOLE FLANGE MOUNT W/ SPRING			
	PROPRIETARY	PER ASME Y14.5M - 1994	.,			_	N FOR STRIPLINE	_
	TION CONTAINED IN THIS DRAWING	THIRD ANGLE PROJECTION	DRAWN:	JDT 06/05/18	0175		N FOR STRIPLINE	=
IS THE SOLE PROPERTY OF SV MICROWAVE, INC. ANY REPRODUCTION IN PART OR AS A WHOLE WITHOUT THE WRITTEN PERMISSION OF	+ +	CHECKED:	STW 06/06/18	B DWG. NO.		SF2921-61507-XS		
SV MICROWAVE, INC IS PROHIBITED.		APPROVED:	STW 06/06/18	SC	ALE: 10:1		SHEET 1 OF 1	