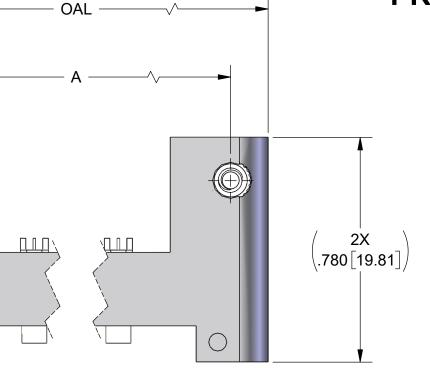
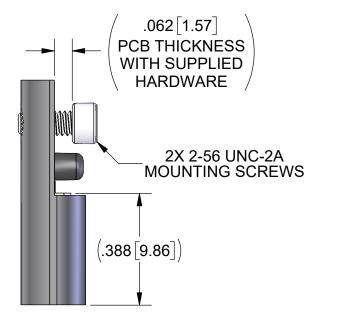
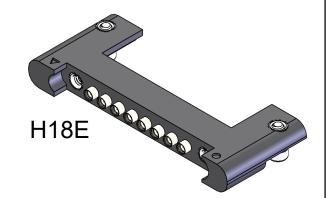
PRODUCT DATA DRAWING

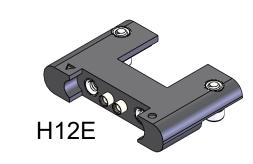




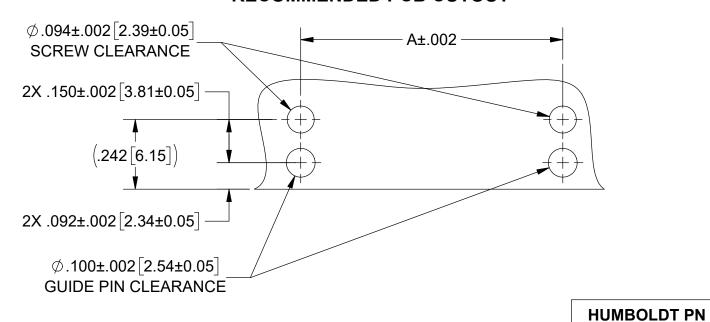
REVISION HISTORY DESCRIPTION DATE APPROVED DCN 53229 10/23 SEE PDM







RECOMMENDED PCB CUTOUT



MATERIAL:

HOUSING: **BLACK CARBON REINFORCED LCP**

THREADED INSERTS: **BRASS**

MOUNTING SCREWS: 316 STAINLESS STEEL

SMPS CONTACT: 3811-40091

NOTES:

.225 5.72

2X 2-26 UNC-2B MATING

PORT TO PORT SPACING: .130. NOTE TRIANGLE AND CIRCLE DENOTE KEYING ORIENTATI AND WILL MATCH TO MATING PART H1XC.

| MATERIAL: S | SEE NOTES |
|-------------------|-------------------------------------------------------------------------------------|
| FINISH: S | SEE NOTES |
| SURFACE AREA: | N/A |
| PRO | PRIETARY |
| IS THE SOLE PROPE | CONTAINED IN THIS DRAWING ERTY OF SV MICROWAVE, INC. IN IN PART OR AS A WHOLE |

| DIMENSIONS ARE IN INCHES TOLERANCES: |
|---------------------------------------------------------------|
| FRACTIONAL: ±1/64 ANGULAR: X° ±1°0' X°X' +15' |
| DECIMAL: .X ±.030 .XX ±.010 |
| .XXX ±.005 |
| INTERPRET DIMENSIONS AND TOLERANCES PER ASME Y14.5M - 1994 |

| INTERPRET DIMENSIONS AND TOLERANCES PER ASME Y14.5M - 1994 | |
|---------------------------------------------------------------|---|
| THIRD ANGLE PROJECTION | I |
| | Ī |

| | H12E | 2 | 1.170 | .910 |
|------|------|---|-------|-------|
| ΓΙΟΝ | H14E | 4 | 1.430 | 1.170 |
| | H18E | 8 | 1.950 | 1.690 |

PORTS

| UNLESS OTHERWISE SPECIFIED | |
|-----------------------------------------------------------------------------------------------------------------------------------------|--------|
| ALL DIMENSIONS ARE IN INCHES [MILLIMETERS] ALL DIMENSIONS ARE AFTER PLATING. BREAK CORNERS & EDGES .005 R. MAX. | |
| CHAM. 1ST & LAST THREADS. SURFACE ROUGHNESS 63-MIL-STD-10. DIA:S ON COMMON CENTERS TO BE CONCENTRIC WITHIN .005 T.I.R. FEMOYE ALI BURRS | TITLE: |
| REMOVE ALL BURKS | |

DAL 10/27/23

SEE PDM

SEE PDM

DRAWN:

CHECKED:

APPROVED:

| | | nphenol |
|----|--------------------|---------|
| | MICROW | AVE |
| WV | vw.svmicrowave.com | 1 |

OAL

HUMBOLDT EDGE LAUNCH **MULTIPORT**

| SIZE B | DWG. NO. | H1XE | |
|------------------|----------|------|--------------|
| SCALE: 3:1 | | | SHEET 1 OF 1 |